

## Tense Pendant

The Tense Pendant Lamp appears like a soft cloud has floated in. A truly modern construction, its soft Tyvek diffuser represents a material both durable and soft - whilst being 100% recyclable. The flexibility of this paper-like diffuser allows its slim frame to accentuate the cloud like qualities of the Tense Pendant Lamp. Finished with a slimline LED light source, all components fit into a slim box for ease of transport. A truly modern approach to lighting.

## Product highlights

- Part of the Tense family that offers a wall lamp, a table lamp, a chandelier and pendants
- Compliant with CE and ETL standards for use in both EU and US markets.
- Available in three sizes.
- Magnetic hanging system.
- Made in lightweight, durable Tyvek® material.



**Product Type** Pendant Lamp, Lighting

Designer Panter & Tourron, 2020

**About the Designer** With a strong focus on research into new formal codes and visual experiences, the Swiss studio of Panter & Tourron works at the intersection of technology, design and society. Material and technolog-

ical innovation allows for unexpected work that defines a new vision of luxury and pushes the boundaries of contemporary design today.

Indoor **Environment** 

**Country of Origin** PRC

**Assembly Requirements** The shade needs to be unfolded, stabalized and attached to the light

source.

Material The Tense Pendant Lamp features a carbon rod construction, which applies tension to a sewn Tyvek® shade. The pendant is suspended by

cables featuring specialized magnet parts.

Light Source included Yes

Cleaning & Care Turn off the electricity before cleaning the lamp. Wipe the product with a soft dry cloth. Do not use any abrasive cleaning tools, and never use

strong cleaning agents such as household glass cleaner, white spirit, or turpentine.



Dimensions

Ø55

Height: 100 mm / 3.9"
Diameter: 550 mm / 21.7"
Cord Length: 5000 mm / 196.9"

Canopy: Ø: 140 mm / 5.5" x H: 50 mm / 2"

Ø70

Height: 140 mm / 5.5"
Diameter: 700 mm / 27.6"
Cord Length: 5000 mm / 196.9"

Canopy: Ø: 140 mm / 5.5" x H: 50 mm / 2"

Ø90

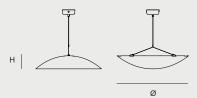
Height: 170 mm / 6.6"
Diameter: 900 mm / 35.4"
Cord Length: 5000 mm / 196.9"

Canopy: Ø: 140 mm / 5.5" x H: 50 mm / 2"

Ø120

Height: 200 mm / 7.9" Diameter: 1200 mm / 47.2 " Cord Length: 5000 mm / 196.9"

Canopy: Ø: 140 mm / 5.5" x H: 50 mm / 2"



Ø

Ø

Н

**Packaging Dimensions** 

Ø55

Height: 115 mm / 4.5" Width: 655 mm / 25.8" Depth: 365 mm / 14.4"

Ø70

 Height:
 140 mm / 5.5"

 Width:
 960 mm / 37.7"

 Depth:
 480 mm / 18.8"

Ø90

 Height:
 120 mm / 4.7"

 Width:
 1070 mm / 42.1"

 Depth:
 520 mm / 20.5"

Ø120

Height: 120 mm / 4.7" Width: 1180 mm / 46.5" Depth: 640 mm / 25.2"

Weight

Ø55

0.7 kg / 1.5 lbs

**Ø70** 0.9 kg / 2 lbs

Ø90

1.3 kg / 2.9 lbs

**Ø120** 1.5 kg / 3.3 lbs

Weight Incl Packaging

Ø55

2.1 kg / 4.6 lbs

Ø70

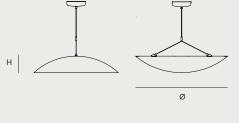
3.2 kg / 7.1 lbs

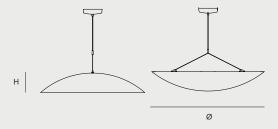
Ø90

5.1 kg / 11.2 lbs

Ø120


5.8 kg / 12.8 lbs





## Versions







21230/ 21230US Tense Pendant Lamp Ø70 Item No: Variant:



21210/ 21210US Tense Pendant Lamp Ø90 Item No: Variant:



21220/ 21220US Tense Pendant Lamp Ø120 Item No: Variant:

Lamp Rating

Voltage CE: 220-240 V, ETL: 110-120 V Frequency 50/60 Hz

IP-Rating IP20 Classification Class II

Light Source Specification

Ø55

Item LED Watt 10 W Lumen 700 lm Lumen Maintenance 60000 h Kelvin 2700 CRI 85 Dimmable Yes

Light Distribution Curve Wide Cone 120 SDCM Curve

Ø70

LED Item Watt 15 W Lumen 1000 lm Lumen Maintenance 60000 h Kelvin 2700 CRI 85 Dimmable Yes

Light Distribution Curve Wide Cone 120

SDCM Curve

Ø90/ Ø120

Item LED 22 W Watt Lumen 1500 lm 60000 h Lumen Maintenance Kelvin 2700 85 Dimmable

Light Distribution Curve Wide Cone 120

SDCM Curve

Tests & Certificates

**Lighting Certifications** 

CE, ETL

High res images and 2D/3D files available for download at: newworks.presscloud.com