## **A** LUMINA

#### design Francesco Brambilla, 2009

release 2021, February













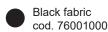
A suspended light fitting, made of steel and composite material, for both direct and diffused illumination. Its lighting body moves in many directions: it can rotate by 350°, it can slide along the supporting rods, you can mount the lamp-shade at any heights, since the feeding wire can slide on the pulley. Compatible with metal or fabric shades.

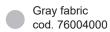
#### Finishing

#### Body

Black soft touch cod. 75001ST00

#### Drum shade









All RAL coating and galvanic finishes available upon request

#### Light emission

Light emission: diffuseLight direction: downlight

• Light source: MAX 75W HAL E27/E26

 $\cdot \text{ Bulb not included} \\$ 

#### **Electrical Facts**

Power absorbtion: MAX 75W

· Grid voltage: 100-240V AC/50-60Hz

· Power supply: AC driven

 Dimmability: dimmer compatible (according to installed bulbs)

 Energy class: A++ compatible (according to installed bulbs)

# 250 013,5 30/175 250 042,5

#### Technical data

· Environment: indoor

· Placement: pendant

· Net weight: 1,4 Kg

· Certifications: CE


· Suggested ambient T: 25°C

· Maximum ambient T: 40°C

· Insulation class: I

· Protection class: IP20

Packaging cardboard box 138 x 12 x 23 (cm) 0,038 m³ Gross weight 2,5 Kg



## **Moove Doppia**



design Francesco Brambilla, 2009

release 2021, February









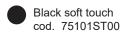




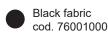
A suspended light fitting, made of steel and composite material, for both direct and diffused illumination. Its lighting body moves in many directions: it can rotate by 350°, it can slide along the supporting rods, you can mount the lamp-shade at any heights, since the feeding wire can slide on the pulley. Compatible with metal or fabric shades.


#### Finishing

#### Body



#### Drum shade





lvory fabic cod. 76013000



All RAL coating and galvanic finishes available upon request

#### Light emission

Light emission: diffuseLight direction: downlight

· Light source: MAX 2x75W HAL E27/E26

· Bulb not included

#### **Electrical Facts**

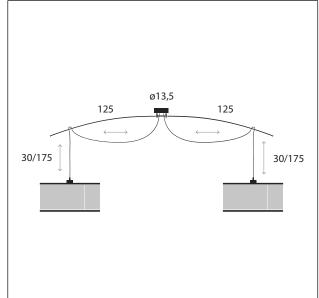
Power absorbtion: MAX 150W

· Grid voltage: 100-240V AC/50-60Hz

· Power supply: AC driven

 Dimmability: dimmer compatible (according to installed bulbs)

 Energy class: A++ compatible (according to installed bulbs)



#### Technical data

· Environment: indoor

· Placement: pendant

Net weight: 2,2 Kg

· Certifications: CE


· Suggested ambient T: 25°C

· Maximum ambient T: 40°C

· Insulation class: I

· Protection class: IP20

Packaging cardboard box 138 x 12 x 23 (cm) 0,038 m³ Gross weight 3,2 Kg



### **Moove Mono**



design Francesco Brambilla, 2009

release 2021, February













A suspended light fitting, made of steel and composite material, for both direct and diffused illumination.

Compatible with metal or fabric shades.

#### Finishing

#### Body

Black soft touch cod. 75201ST00

#### Drum shade

Black fabric cod. 76001000

Gray fabric cod. 76004000

lvory fabic cod. 76013000



All RAL coating and galvanic finishes available upon request

#### Light emission

Light emission: diffuseLight direction: downlight

· Light source: MAX 75W HAL E27/E26

· Bulb not included

#### **Electrical Facts**

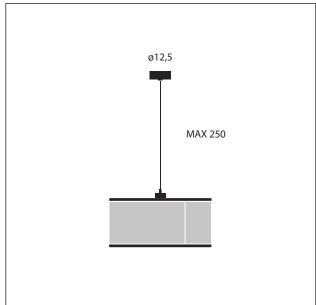
Power absorbtion: MAX 75W

· Grid voltage: 100-240V AC/50-60Hz

· Power supply: AC driven

 Dimmability: dimmer compatible (according to installed bulbs)

 Energy class: A++ compatible (according to installed bulbs)



#### Technical data

· Environment: indoor

· Placement: pendant

· Net weight: 0,57 Kg

· Certifications: CE

· Suggested ambient T: 25°C

· Maximum ambient T: 40°C

· Insulation class: I

· Protection class: IP20

Packaging cardboard box 24 x 16 x 12 (cm) 0,005 m<sup>3</sup>

