Flo Clamp



design Foster + Partners, 2013

release 2019, December













LED clamp lights, in varnish coated aluminium and steel, to be mounted on surfaces like desks, shelves, etc. with an arm pivoting on its base by 360°. Its head rotates by 300°.

Lighting source is a 6W-LED, which you can switch on with one click for full light intensi-ty, with two clicks for half light intensity.

Special

Finishing

Standard

Black soft touch cod. 95501ST00

Matt red cod. 95503OP00

Matt white cod. 95502OP00

Matt yellow cod. 95505OP00

Brushed nickel cod. 9554400

Metallic bronze cod. 95529MT00

Gunmetal cod. 9553200

All RAL coating and galvanic finishes available upon request

Light emission

- · Light emission: diffuse
- Light direction: downlight
- Light source: led board
- Source flux: 520 lm
- Emitted flux:370 lm
- Efficacy: 41 lm/W
- CCT: 3000K
- CRI index: >90
- Lifetime: >55000h L80 @ 25°C

Electrical Facts

- Source power: 6 W
- Power absorbtion: 9 W
- Stand-by absorbtion: < 1 W
- Grid voltage: 100-240V AC/50-60 Hz
- · Dimmability: internal push dimmer

· Power supply: multiplug AC-DC converter provided

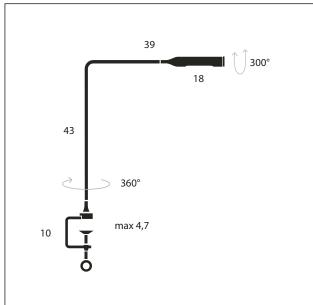
- Energy class: A++

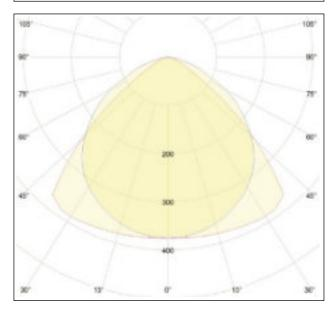
Technical data

- Environment: indoor
- Placement: table
- · Net weight: 0,8 Kg
- Certifications: CE
- Suggested ambient T: 25°C
- Maximum ambient T: 40°C
- · Insulation class: III
- Protection class: IP20

Packaging cardboard box 69 x 47 x 8 (cm) 0,024 m³







Flo Clamp



design Foster + Partners, 2013

release 2019, December











Special



LED clamp lights, in varnish coated aluminium and steel, to be mounted on surfaces like desks, shelves, etc. with an arm pivoting on its base by 360°. Its head rotates by 300°.

Lighting source is a 6W-LED, which you can switch on with one click for full light intensi-ty, with two clicks for half light intensity.

Finishing

Standard

Black soft touch cod. 95501STK27

Matt white cod. 95502OPK27

Brushed nickel cod. 95544K27

Metallic bronze cod. 95529MTK27

Matt yellow

Matt red

cod. 95503OPK27

cod. 95505OPK27

Gunmetal cod. 95532K27

All RAL coating and galvanic finishes available upon request

Light emission

- · Light emission: diffuse
- Light direction: downlight
- Light source: led board
- Source flux: 500 lm
- Emitted flux:355 lm
- Efficacy: 39,4 lm/W
- CCT: 2700K
- CRI index: >90
- Lifetime: >55000h L80 @ 25°C

Electrical Facts

- Source power: 6 W
- Power absorbtion: 9 W
- Stand-by absorbtion: < 1 W
- Grid voltage: 100-240V AC/50-60 Hz
- · Dimmability: internal push dimmer

· Power supply: multiplug AC-DC converter provided

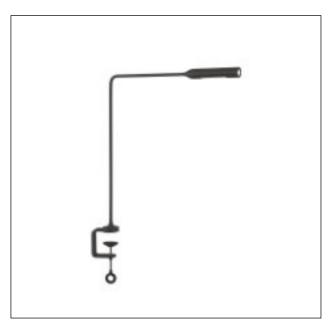



• Energy class: A++

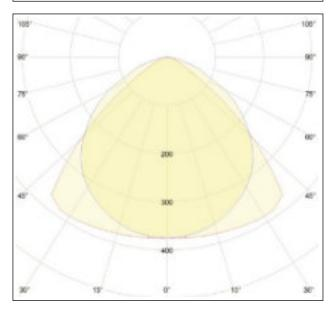
Technical data

- Environment: indoor
- Placement: table
- · Net weight: 0,8 Kg
- Certifications: CE
- Suggested ambient T: 25°C
- Maximum ambient T: 40°C
- · Insulation class: III
- Protection class: IP20

Packaging cardboard box 69 x 47 x 8 (cm) 0,024 m³







Flo Clamp

N LUMINA

design Foster + Partners, 2013

release 2019, December













LED clamp lights, in varnish coated aluminium and steel, to be mounted on surfaces like desks, shelves, etc. with an arm pivoting on its base by 360°. Its head rotates by 300°.

Lighting source is a 6W-LED, which you can switch on with one click for full light intensi-ty, with two clicks for half light intensity.

Finishing

Standard

Black soft touch cod. 95501ST00ETL Special Matt red

cod. 95503OP00ETL

Matt white cod. 95502OP00ETL Matt yellow

cod. 95505OP00ETL

Brushed nickel cod. 9554400ETL Metallic bronze cod. 95529MT00ETL

Gunmetal cod. 9553200ETL

All RAL coating and galvanic finishes available upon request

Light emission

- · Light emission: diffuse
- Light direction: downlight
- Light source: led board
- Source flux: 520 lm
- Emitted flux:370 lm
- Efficacy: 41 lm/W
- CCT: 3000K
- CRI index: >90
- Lifetime: >55000h L80 @ 25°C

Electrical Facts

- Source power: 6 W
- Power absorbtion: 9 W
- Stand-by absorbtion: < 1 W
- Grid voltage: 100-240V AC/50-60 Hz
- · Dimmability: internal push dimmer

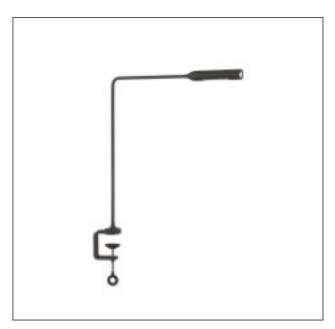
· Power supply: multiplug AC-DC converter provided


• Energy class: A++


Technical data

- Environment: indoor
- Placement: table
- · Net weight: 0,8 Kg
- · Certifications: ETL
- Suggested ambient T: 25°C
- Maximum ambient T: 40°C
- · Insulation class: III
- Protection class: IP20

Packaging cardboard box 69 x 47 x 8 (cm) 0,024 m³







N LUMINA

design Foster + Partners, 2013

release 2019, December













LED clamp lights, in varnish coated aluminium and steel, to be mounted on surfaces like desks, shelves, etc. with an arm pivoting on its base by 360°. Its head rotates by 300°.

Lighting source is a 6W-LED, which you can switch on with one click for full light intensi-ty, with two clicks for half light intensity.

Finishing

Standard

Black soft touch cod. 95501STK27ETL Special

Matt red cod. 95503OPK27ETL

Matt white cod. 95502OPK27ETL Matt yellow

cod. 95505OPK27ETL

Brushed nickel cod. 95544K27ETL

Metallic bronze cod. 95529MTK27ETL

Gunmetal cod. 95532K27ETL

All RAL coating and galvanic finishes available upon request

Light emission

- Light emission: diffuse
- Light direction: downlight
- Light source: led board
- Source flux: 500 lm
- Emitted flux:355 lm
- Efficacy: 39,4 lm/W
- CCT: 2700K
- CRI index: >90
- Lifetime: >55000h L80 @ 25°C

Electrical Facts

- Source power: 6 W
- Power absorbtion: 9 W
- Stand-by absorbtion: < 1 W
- Grid voltage: 100-240V AC/50-60 Hz
- · Dimmability: internal push dimmer
- Energy class: A++

· Power supply: multiplug AC-DC converter provided

Technical data

- Environment: indoor
- Placement: table
- · Net weight: 0,8 Kg
- · Certifications: ETL
- Suggested ambient T: 25°C
- Maximum ambient T: 40°C
- · Insulation class: III
- Protection class: IP20

Packaging cardboard box 69 x 47 x 8 (cm) 0,024 m³

